# International Journal of Pharmacy and Pharmaceutical Sciences

ISSN- 0975-1491

Vol 6, Issue 9, 2014

**<u>Review Artic</u>le** 

# 1,3,4-THIADIAZOLE: A BIOLOGICALLY ACTIVE SCAFFOLD

# HABIBULLAH KHALILULLAH<sup>1,\*</sup>, M. U. KHAN<sup>1</sup>, DANISH MAHMOOD<sup>2</sup>, JAWED AKHTAR<sup>1</sup>, GAMAL OSMAN<sup>1</sup>

<sup>1</sup>Department of Pharmaceutics and Pharmaceutical Chemistry, Unaizah College of Pharmacy, Qassim University, Kingdom of Saudi Arabia, <sup>2</sup>Department of Pharmacology, Unaizah College of Pharmacy, Qassim University, Kingdom of Saudi Arabia Email: h.abdulaziz@qu.edu.sa

#### Received: 04 Jun 2014 Revised and Accepted: 02 Sep 2014

## ABSTRACT

There has been considerable interest in the development of novel compounds with anticonvulsant, antidepressant, analgesic, anti-inflammatory, anti allergic, antipsychotic, antimicrobial, antimycobecterial, antitumour, antiviral and antitubercular activities. 1,3,4-thiadiazole constitute an important class of compound for new drug development. They have interesting pharmacophore that display a broad spectrum of biological activity. The 1,3,4-thiadiazole scaffold is an interesting building block that has been used to synthesize a variety of useful bioactive compounds. The stability of thiadiazole nucleus has inspired medicinal chemist to carry out various structural variation in the ring. The marketed drugs such as acetazolamide, methazolamide, globucid proved their therapeutic potential Therefore; many researchers have synthesized these compounds as target structures and evaluated their biological activities. These observations have been instrumental in the development of new 1,3,4-thiadiazole derivatives. This review highlights the various biological activities associated with 1,3,4-thiadiazole ring system.

Keywords: 1,3,4-Thiadiazole, Thiadiazole, Azole.

# INTRODUCTION

Among heterocyclic compounds, 1,3,4-thiadiazole has become an important construction motif for the development of new drugs. Compounds containing 1,3,4-thiadiazole scaffold have a broad biological activity spectrum including antimicrobial. antituberculosis, anti-inflammatory, carbonic anhydrase inhibitors, anticonvulsants, antihypertensive, antioxidant, anticancer and antifungalproperties. The ability of 1,3,4-thiadiazole heterocyclic compounds to undergo various chemical reactions has made them important for molecule planning because of their privileged structure, which has enormous biological potential. Two examples of compounds containing the 1,3,4-thiadiazole unit currently used in clinical medicine are: acetazolamide and methazolamide as carbonic anhydrase inhibitors.

The synthesis of novel 1,3,4-thiadiazole derivatives, and investigation of their chemical properties and biological behavior has accelerated in the last two decades. In recent years, the number of scientific studies with these compounds has increased considerably.

Taking into account the importance of these compounds to both heterocyclic and medicinal chemistry, we have decided to present the broad spectrum of pharmacological activities reported in the literature.

1,3,4-thiadiazole moiety is a five membered heterocyclic nucleus bearing nitrogen and sulphur. There are several isomers of thiadiazole, including 1,2,3 Thiadiazole, 1,2,5 Thiadiazole, 1,2,4 Thiadiazole and 1,3,4 Thiadiazole.



1,2,3-Thiadiazole 1,2,5-Thiadiazole 1,2,4-Thiadiazole 1,3,4-Thiadiazole

1,3,4 Thiadiazole is the isomer of thiadiazole series. From the literature survey it was revealed that more studies have been carried out on the 1,3,4-thiadiazole moiety as compared to its other isomers combined.

The ending *-azole* designates a five membered ring system with two or more heteroatoms, one of which is Nitrogen. The numbering of monocyclic azole system begins with the heteroatom that is in the highest group in the periodic table and with the element of lowest atomic weight in that group. Hence the numbering of 1,3,4 Thiadiazole is done in following manner.



1,3,4-Thiadiazole

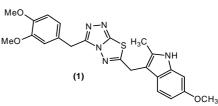
During recent years there has been intense investigation of different classes of compounds bearing five membered heterocyclic ring in their structure have an extensive spectra of biological activities. Therefore new derivative of triazoles, oxadiazoles and thiadiazoles have been synthesized and evaluated biologically. The present review, emphasizes on the biological activities exhibited by substituted 1,3,4-thiadiazoles. The review covers advances made in the last decade.

## Biological activities associated with 1,3,4-thiadizole ring system

There are several reports in the literature discussing the 1,3,4-thiadiazole derivatives for their diverse biological activities and the most relevant and recent studies have revealed that 1,3,4-thiadiazole derivatives have a broad spectrum of pharmacological activities that can be classified into the following categories.

#### Analgesic and anti-inflammatory activity

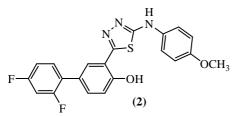
Mathew *et al.*<sup>1</sup> have synthesized several 3,6-disubstituted-1,2,4-triazolo[3,4-b]-1,3,4-thiadiazole and their dihydro analogues and evaluated them for anti-inflammatory and analgesic activity. Among the synthesized compounds, compound **1** showed good anti-inflammatory and analgesic activities.



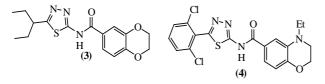
Kucukguzel *et. al.*<sup>2</sup> have synthesized a series of 2-substituted-1,3,4-thiadiazoles and evaluated them for antinociceptive activity and found 5-(2',4'-difluoro-4-hydroxy biphenyl-5-yl) -4-(4-methoxy phenyl)-1,3,4-thiadiazole **(2)** to be the most potent compound in the series exhibiting similar antinociceptive activity with the standard drug.

Hilfiker *et al.*<sup>3</sup> have carried out the investigation to identify new selective antagonists, for human EP3 and identified compound **3** having good antagonist activity for human EP3. In addition,

compound **3** demonstrated excellent selectivity against other EP subtypes as well as the DP, FP, TP, and IP prostenoid receptors.

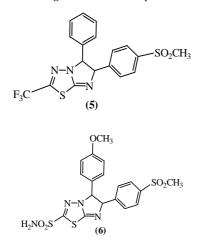


Further, while studying the structure activity relationship of this compound they found that Compound **4** was a potent antagonist against human EP3 receptors.

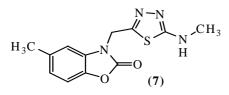


Non-steroidal anti-inflammatory drugs (NSAIDs) continue to be one of the more widely used groups of therapeutic agents, which inhibit cyclooxygenase-1 (COX-1), COX-2, and tromboxane synthase with a varying degree of selectivity. Researchers have recently focused on selective COX-2 inhibitors which are believed to reduce inflammation without influencing normal physiologic functions of COX-1.

Gadad *et al.*<sup>4</sup> have synthesized a series of 2-trifluoromethyl/ sulfonamido-5,6-diarylsubstituted imidazo[2,1-b]-1,3,4-thiadiazole derivatives. They found that the compounds **5** and **6** have shown selective inhibitory activity toward COX-2 (80.6-49.4%) over COX-1 (30.6-8.6). These compounds also exhibited significant antiinflammatory activity (70.09-42.32%), which is comparable to that of celecoxib in the carrageenan-induced rat paw edema method.



Kelekci *et al.*<sup>5</sup> have synthesized some 1,3,4-thiadiazole derivatives. They found that the analgesic effects of compound **7** were higher than those of both morphine and aspirin.



Currently available non-steroidal anti-inflammatory drugs (NSAIDs) like ibuprofen, flurbiprofen, fenbufen and naproxen exhibit gastric toxicity. Literature survey revealed that modification of the carboxyl function of representative NSAIDs resulted in increased anti-inflammatory activity with reduced ulcerogenic effect[6,7]. Compounds bearing 1,2,4-triazole and 1,3,4-thiadiazole nuclei possess significant anti-inflammatory activity with reduced GI

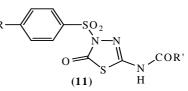
toxicity. In order to reduce the toxicity Amir *et al.*<sup>8</sup> have replaced the carboxylic acid group of 2-(4-isobutylphenyl) propanoic acid and biphenyl-4-yloxy acetic acid by a composite system, which combines both the triazole and the thiadiazole nucleus in a ring to give a compact and planar structure. It was interesting to note that seven cyclized compounds **8a**, **8b**, **9a**, **9b**, **10a**, **10b** and **10c** were found to have anti-inflammatory properties comparable to their standard reference drugs ibuprofen and flurbiprofen. When these compounds were subjected to analgesic activity by tail immersion method in mice, all compounds exhibited moderate to good activity. These compounds were also tested for ulcerogenic activity and lipid peroxidation, and showed superior GI safety profile along with reduction in lipid peroxidation as compared with ibuprofen and flurbiprofen.



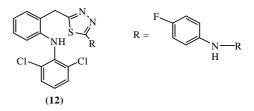
**8a**, R= 2-aminophenyl, **8b**, R= 4-aminophenyl **9a**, R= 2-chlorophenyl, **9b**, R= 4-chlorophenyl

**10a**,  $R = \sqrt{R}$  **10b**, R = phenyl **10 c**, R = 4-fluorophenyl

Schenone *et al.*<sup>9</sup> synthesized two series of N-[5-oxo-4-(arylsulfonyl)-4,5-dihydro-1,3,4-thiadiazol-2-yl]-amides **(11)** and tested in vivo for their analgesic and anti-inflammatory activities. All the new compounds possess good analgesic action in the acetic acid writhing test.

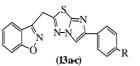


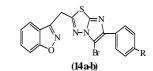
Amir *et al.*[10] synthesized 1,3,4-thiadiazole derivatives of diclofenac which showed anti-inflammatory activity from 79.04% to 82.85%. The maximum activity (82.85%) was shown by compound **12** having *p*-fluoro phenyl amino group at second position.



#### Antimicrobial and antifungal activity

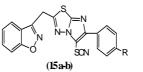
Khazi *et al.*[11] synthesized novel methylene bridged benzisoxazolyl imidazo [2,1-b][1,3,4]-thiadiazoles. The investigation of antibacterial screening revealed that some of the tested compounds showed moderate to good bacterial inhibition. Particularly compounds **13a**, **13b**, **14a**, **14b** and **15a** have shown very good antibacterial activity. Compound **15a** has exhibited highest antibacterial activity.





a, R=C: b, R=NO

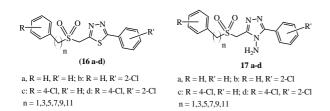
a, R=Cl; b, R=Br; c, R=3-countarinyl



a, R=Cl; b, R=CMe

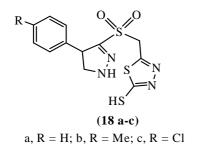
The high activity is attributed to the presence of electron withdrawing chloro and bromo functional groups. Antifungal results indicated that compounds **13b**, **13c** and **15b** have shown good activity. Compound **13b** showed very good antifungal activity comparable to that of standard. Padmavathi *et al.*[12] found that 2-(arylmethanesulfonylmethyl)-5-aryl-1,3,4 thiadiazoles (**16a-d**) and 3-(arylmethanesulfonylmethyl)-5-aryl-4H-1,2,4-triazol-4-amines (**17a-d**) exhibited high activity on both Gram (+ve) and Gram (-ve) bacteria. In fact, compounds **16d** and **17d** showed pronounced

activity towards Gram (+ve) bacteria.

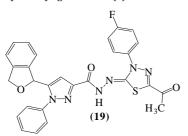


Further it was found that compounds 2-(4-chlorobenzyl sulfonylmethyl)-5-(2-chlorophenyl)-1,3,4-thiadiazole **(16d)** and 3-(4-chlorobenzylsulfonylmethyl)-5-(2-chlorophenyl)-4H-1,2,4-triazol -4-amine **(17d)** displayed greater activity against spore germination of tested fungi *A. niger, F. solani* and *C. lunata* 

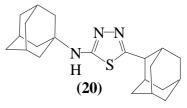
Padmavathi *et al.*[13] also reported synthesis and biological screening of some novel sulfone-linked bis heterocycles. In which the compounds 18a showed excellent activity against Gram-positive bacteria (inhibitory zone >25 mm), good activity against Gram-negative bacteria (inhibitory zone >20 mm). The compounds **(18a-c)** have shown high inhibitory effect towards tested fungi.



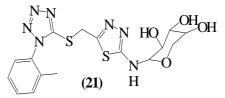
Abdel-Wahab *et al.*[14] reported the synthesis of new 1,3,4thiadiazole derivatives of 5-(benzofuran-2-yl)-1-phenylpyrazole moiety. All the synthesized compounds were screened against bacterial strains and among them compound **19** was found to possess significant activity against *Escherichia coli* and *C. albicans*. The tested compounds did not exhibit any activity against Gram-(+) strains.



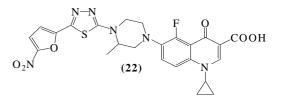
Kadi *et al.*[15]synthesized of a new series of 5-(1-adamantyl)-1,3,4thiadiazole derivatives and evaluated them for their antimicrobial activity which revealed that all the synthesized compounds, exhibited better activity than reference drugs (gentamicin and ampicillin) on *E. coli* and *Pseudomonas aeuroginosa*. SAR studies have shown that antibacterial activity was greatly diminished on introduction of the benzyl- or 4-substituted benzyl moieties and antifungal activity increased on substitution with adamantly moiety **(20)** on C-5 of thiadiazole nucleus.



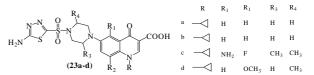
He *et al.*[16]reported the synthesis of a series of 5-(1-aryl-1*H*-tetrazol-5-ylsulfanylmethyl)-*N*-xylopyranosyl-1,3,4-thiadiazole-2amine derivatives and investigated *in vitro* antibacterial activity against *S. aureus.* Among the synthesized compounds, only compound **21** was found to be the most active against tested strain and none of them showed activity against tested fungal strains.



Jazayeri *et al.*[17] synthesized and evaluated antibacterial activity of gatifloxacin derivatives incorporated with 5-(5-nitroheteroaryl)-1,3,4-thiadiazol-2-yl groups at C-7 position. The presence of nitrofuran (**22**) at C-2 of thiadiazole ring caused complete inhibition of DNA gyrase or DNA topoisomerase IV and exhibited more potent inhibitory activity against Gram-positive bacteria including *S. epidermidis* (MIC = 0.0078  $\mu$ g/mL), *B. subtilis* (MIC = 0.125  $\mu$ g/mL), *nd M. luteus* (MIC = 0.125  $\mu$ g/mL).

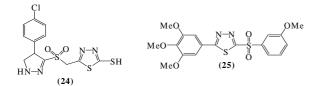


Talath *et al.*[18] synthesized a series of 7-[4-(5-amino-1,3,4 thiadiazole-2-sulfonyl)]-1-piperazinyl fluoroquinolone derivatives **23a–23d** and evaluated their antibacterial activity. All the synthesized compounds exhibited moderate to good activity against *S. aureus, E. faecelis, Bacillus* sp (MIC =  $1-5 \mu g/mL$ ) and showed poor activity against the Gram-negative bacteria. Substitution with methoxy group at C-8 and free -NH<sub>2</sub> group of 7-(4-aminophenyl-sulfonyl) piperazinyl fluorquinolonine was found to be the active compound in this series against all the tested Gram-positive strains of bacteria.

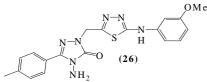


Padmavathi *et al.*[19] synthesized a series of pyrazole containing 1,3,4-thiadiazoles derivatives and evaluated them for antimicrobial activity. Among the synthesized compounds 5'-[4-(4-chlorophenyl)-4,5-dihydro-1*H*-pyrazole-3-sulfonylmethyl]-[1',3',4']thiadiazole-2'-thiol (**24**) showed moderate antibacterial activity against the Grampositive bacteria

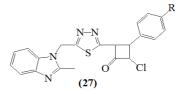
Chen *et al.*[20] synthesized a series of 5-(3,4,5-trimethoxyphenyl)-2-sulfonyl-1,3,4-thiadiazoles derivatives and evaluated their antifungal activity. Thiadiazole ring instead of oxadiazole did not show significant activity, substitution with 2-methylsulphonyl-3-methoxyphenyl **(25)** at C-5 of thiadiazole ring showed higher antifungal activities against *G. zeae, B. cinerea,* and *S. sclerotiorum*.



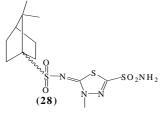
Demirbas *et al.*[21]synthesized a series of 4-amino-2-[(5-arylamino-4,5-dihydro-1,3,4-thiadiazol-2-yl)methyl]-5-(4-methylphenyl)-2,4-dihydro-3*H*-1,2,4-triazol-3-ones and investigated its antimicrobial activity. Thiadiazole (**26**) with 2-{{5-[(4-methoxyphenyl) amino] group was found to possess most potent antibacterial activity, whereas N-alkylation at C-5 of thiadiazole ring did not resulted in improved antibacterial activity.



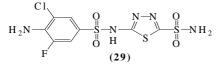
1,3,4-Thiadiazole and 2-azetidinones derivatives of 2-methyl-1*H*benzimidazoles were tested for antibacterial, antifungal activity and some of the tested compounds had comparable activity against *B. subtilis* and *E. coli* with reference to ampicillin (25  $\mu$ g/mL). Compounds (**27**) having *o*-chloro, *o*-methyl, *p*-methoxy, *o*-hydroxy, and *p*-amino group in phenyl ring showed good antibacterial activity. Antifungal activity data indicated that some of the derivatives revealed a broad spectrum of activity against tested fungi, however, none of the derivatives showed a better spectrum of activity when compared to the reference drug[22].



Maresca *et al.*[23]synthesized a series of (R)-/(S)-10camphorsulfonyl-substituted aromatic/heterocyclic sulfonamides and evaluated the inhibition of several mammalian isoforms of the zinc enzyme carbonic anhydrase (CA, EC 4.2.1.1). Compounds having R- and S-10-camphorsulfonyl moiety represented more susceptibility toward to inhibition against mitochondrial isoform hCA VA. Generally the R-enantiomer (**28**) was more active than the corresponding S-isomer.

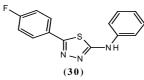


Nishimori *et al.*[24]investigated the inhibition of various sulfonamides and sulfamates on two  $\beta$ -carbonic anhydrases (CAs, EC 4.2.1.1) isolated from the bacterial pathogen *Salmonella enterica serovar Typhimurium*. Compound 3-Fluoro-5-chloro-4-aminobenzolamide **(29)** showed an inhibition constant of 51 nM against stCA 1 and of 38 nM against stCA 2, while acetazolamide inhibited stCA 1 and stCA2 with *KI* of 59 and 84 nM, respectively.



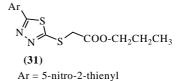
#### Antitubercular activity

Rollas *et al.*[25,26] found that one of the thiadiazole derivative, namely 2-(4-chlorophenylamino)-5-(4-aminophenyl)-1,3,4thiadiazole **(30)**, showed 57% inhibition against Mycobacterium tuberculosis. Further, they found that compound **30** exhibited the highest inhibitory activity (69%inhibition) against *in vitro* growing *Mycobacterium tuberculosis.* 



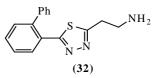
This compound while not active enough to be considered as therapeutics, are definitely lead compounds in the search for novel agents to combat resistance.

Foroumadi *et al.*[27] synthesized two series of 2- and 3-[5-(nitroaryl)-1,3,4-thiadiazol-2-yl-thio, sulfinyl and sulfonyl] propionic acid alkyl esters and screened for antituberculosis activity against *Mycobacterium tuberculosis* and found that the compound **31** that is propyl 3-[5-(5-nitrothiophen-2-yl) -1,3,4-thiadiazol-2-ylthio] propionate was the most active one.

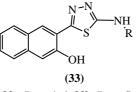


#### Anticonvulsant activity

Stillings *et al.*[28] described the anticonvulsants properties of a number of substituted 2-hydrazino-1,3,4-thiadiazole. Further they found that, 2-(aminomethyl)-5-(2-biphenylyl)-1,3,4-thiadiazole **(32)** possess potent anticonvulsants properties in rat and mice and compared favorably with the standard anticonvulsants drug phenytoin, phenobarbital and carbamazepine in a number of test situations.



Dogan *et al.*[29]synthesized a number of compounds and found that compound **33a** and **33b** showed anticonvulsants activity. They also noticed that these two compounds may be considered promising for the development of new anticonvulsant agents.



33a, R = ethyl, 33b, R=m-fluorophenyl

#### Anticancer activity

Revelant *et al.*[30] synthesized a series of 5-aryl-2-(3-thienylamino)-1,3,4-thiadiazoles starting from thiophen-3-isothiocyanates. Those compounds as well as the thiosemicarbazide intermediates were screened for their antiproliferative activity against a panel of six cancer cell lines. Among them, two 5-aryl-2-(3-thienylamino)-1,3,4thiadiazoles (**34a** and **34b**) have shown very interesting results with IC50 < 10 $\mu$ M on three cell lines

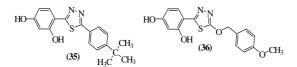
$$R_{1} \xrightarrow{N-N} K_{2}$$

$$R_{1} \xrightarrow{N-N} K_{2}$$

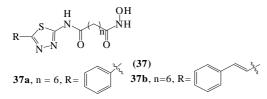
$$34a, R_{1}=C_{6}H_{5}, R_{2} = 4-OMeC_{6}H_{4}$$

$$34b, R_{1}=C_{6}H_{5}, R_{2} = 4-OHC_{6}H_{4}$$

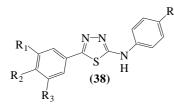
Matysiak *et al.*[31] have synthesized a series of new 5-substituted 2-(2,4-dihydroxyphenyl)-1,3,4-thiadiazoles and evaluated for their antiproliferative activity against the cells of human cancer lines. He found that derivatives **35** and **36** of different structures prove to be the most active. They exhibited higher inhibitory activity against T47D cells (human breast cancer cells) than cisplatin.



Histone deacetylase (HDAC) inhibitors are a new class of anticancer agents, targeting the biological processes including cell cycle, apoptosis and differentiation. Guan *et al.*[32] synthesized a series of 1,3,4-thiadiazole based hydroxamic acids derivatives which were found to be potent HDAC inhibitors. Some of them showed good inhibitory activity in HDAC enzyme assay and potent growth inhibition in some tumor cell lines. Among the synthesized compound **37** (IC50 = 0.089 IM), exhibited good inhibitory effect.

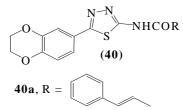


Kumar *et al.*[33] synthesized a series of 2-arylamino-5-aryl-1,3,4-thiadiazoles and screened them for their anticancer activity against various human cancer cell lines. The novel one-pot synthesis of 1,3,4-thiadiazoles was carried out by refluxing aryl aldehydes, hydrazine hydrate, and aryl isothiocyanates in methanol followed by oxidative cyclization with ferric ammonium sulfate. The compounds **38** having trimethoxyphenyl at the C-5 position exhibited potent anticancer activity with at least twofold selectivity (IC50:4.3–9.2  $\mu$ M). The nature of substituent on the C-2 arylamino ring is important in determining the selectivity towards a particular cancer cell.

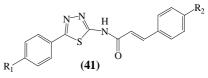


Luo *et al.*[34] synthesized a series of novel 1,3,4-thiadiazolecontaining benzisoselenazolone derivatives by the condensation of 2-chloroselenobenzoyl chloride and 2-amino-5-substituted-1,3,4thiadiazole and evaluated them for their in vitro antiproliferative activities in SSMC-7721, MCF-7 and A-549 cells. Among the synthesized compounds, the compound **39a** showed significant antiproliferative activities in SSMC-7721, MCF-7 and A-549 cells, with IC<sub>50</sub> values of 7.15, 3.44 and 3.24  $\mu$ M, respectively. The compound **39b** was found to be the most potent compound **a** A-549 cells, with IC<sub>50</sub> values 2.48  $\mu$ M. Similarly, the compound **39c** also showed highly effective antiproliferative activities in MCF-7 and A-549 cells, with IC<sub>50</sub> values of 3.92 and 3.12  $\mu$ M, respectively.

A series of 1,3,4-thiadiazole derivatives containing 1,4-benzodioxan have been synthesized to screen for FAK inhibitory activity[35]. Compound **40a** has shown the most potent biological activity against HEPG2 cancer cell line (EC<sub>50</sub> = 10.28 µg/mL for HEPG2 and EC<sub>50</sub> = 10.79 µM for FAK), which was comparable to the positive control. Docking simulation was performed to position compound **40a** into the FAK structure active site to determine the probable binding model. The results of antiproliferative and Western-blot assay demonstrated that compound **40a** possessed good antiproliferative activity against HEPG2 cancer cell line. Therefore, compound **40a** with potent FAK inhibitory activity may be a potential anticancer agent against HEPG2 cancer cell.



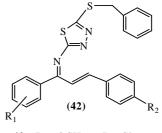
Yang *et al.*[36] synthesized a series of cinnamic acyl 1,3,4-thiadiazole amide derivatives and evaluated their tubulin polymerization inhibitory activity. Among the synthesized compounds, **41a** was found to be the most potent, which inhibited the growth of MCF-7 and A549 cell lines with IC<sub>50</sub> values of 0.28 and 0.52 µg/mL, respectively. Compound **41a** also exhibited significant tubulin polymerization inhibitory activity (IC<sub>50</sub> = 1.16 µg/mL). Docking simulation was performed to determine the probable binding model.



**41a**,  $R_1 = OCH_3$ ,  $R_2 = OCH_3$ 

#### Antidepressant activity

Ahmed *et al.*[37] synthesized a number of new imine derivatives of 5-amino-1,3,4-thiadiazole-2-thiol, and their anti-depressant activity was tested using imipramine as reference drug. Two compounds namely 5-{[1-(4-chlorophenyl)-3-(4-methoxy-phenyl)prop-2-en-1-ylidene]-amino}- 5-benzylthio-1, 3,4 -thiadiazole **(42a)** and 5-{[1-(4-chlorophenyl)-3-(4-dimethyl-aminophenyl)-prop-2-en-1-ylidene] amino}-5-benzylthio-1,3,4-thiadiazole **(42b)** have shown significant anti-depressant activity, which decreased immobility time by 77.99% and 76.26% compared to the standard imipramine (82%). These compounds in the series have passed neurotoxicity tests also.

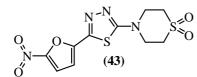


**42a**,  $R_1 = OCH_3$ ,  $R_2 = Cl$ **42b**,  $R_1 = (CH_3)_2N$ ,  $R_2 = Cl$ 

2

#### Anti-Helicobacter pylori activity

Foroumadi *et al.*[38] synthesized and evaluated in vitro anti-*Helicobacter pylori* activity of N-[5-(5-nitro-2-heteroaryl)-1,3,4thiadiazol-2-yl]thiomorpholines and some related compounds. They found that nitrofuran analog **(43)** containing thiomorpholine-S,Sdioxide moiety was the most potent compound tested.

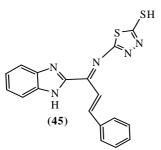


Shafiee *et al.*[39] synthesized a series of 5-(nitroaryl)-1,3,4thiadiazoles bearing certain sulfur containing alkyl side chain similar to pendent residue in tinidazole molecule and evaluated against *Helicobacter pylori*. They found that compound **44a** containing 2-[2-(ethylsulfonyl)ethylthio]-side chain from nitrothiophene series was the most potent compound tested against clinical isolates of *H. pylori*, however, nitroimidazoles **44b** and **44c** were found to be more promising compounds because of their respectable anti-*H. pylori* activity.

$$Ar \xrightarrow{N \sim N} S(O)nEt \begin{array}{c} Compound \ \textbf{44a}, Ar = 5-NO_2-thiophene, \\ Compound \ \textbf{44b}, Ar = 1-Me-5-NO_2-imidazole \\ Compound \ \textbf{44b}, Ar = 1-Me-5-NO_2-imidazole \\ n = 2 \\ Compound \ \textbf{44c}, Ar = 1-Me-5-NO_2-imidazole \\ n = 0 \end{array}$$

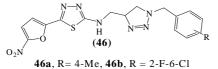
#### Mucomembranous protector

Mathew *et al.*[40] discoverd some novel imines of 2-amino, 5-thio, 1,3,4-thiadiazole as mucomembranous protector. A series of some novel imines of 2-amino, 5-thio 1,3,4-thiadiazole connected to benzimidazole chalcones were prepared. All the newly synthesized compounds were screened for their antiulcer activity in the pylorus-ligated rats. Free radical scavenging activity of all final derivatives was determined by DPPH Diphenyl picryl hydrazide) method. Compound **45** showed the best result.



#### Anti-leishmanial activity

Taghighi *et al.*[41] synthesized a novel series of 5-(5-nitrofuran-2-yl)-1,3,4-thiadiazol-2-amines by introducing N-[(1-benzyl-1*H*-1,2,3-triazol-4-yl)methyl] moiety as a new functionality on the C-2 amine of thiadiazole ring via click chemistry. The compounds were evaluated for their *in vitro* anti-leishmanial activity against promostigote form of the Leishmania major. 4-methylbenzyl analog **46** was found to be the most active compound against promostigotes which significantly decreases the number of intracellular amastigotes per macrophage, percentage of macrophage infectivity and infectivity index.



#### Carbonic anhydrase inhibitory activity

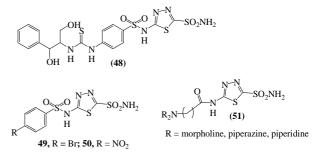
Xiao et al. [42] synthesized a new series of 1,3,4-thiadiazole-2sulfamide **(47)** derivatives. Target compounds were assessed by the tool of Dock6. The compounds have been tested for their inhibitory effects on human carbonic anhydrase (hCA II). The results revealed that some derivatives were very effective inhibitors for hCA II. Some compounds have been investigated for their antihypoxic effects, the survival time of mice administered with synthesized derivatives was much longer than that of acetazolamide. In addition, the binding mode of the tested compounds inside the hCA II active site was predicted using a docking technique initially. Among the synthesized compounds **47a**, **47b** and **47c** have shown potent activity.

$$\begin{array}{c} O & N & -N & O \\ R_1 & -N & R_2 & S & -NH_2 \\ O & R_2 & (47) & O \\ \hline \mathbf{47a}, R_1 = 4 - CH_3 - PhSO_2, R_2 = n - C_{12}H_{25} \\ \mathbf{47b}, R_1 = 4 - CH_3 - PhSO_2, R_2 = n - C_{12}H_{25} \\ \mathbf{47c}, R_1 = 4 - CH_3 - PhSO_2, R_2 = 4 - F - Ph - CH_3 - PhSO_2 \\ \hline \mathbf{47c}, R_1 = 4 - CH_3 - PhSO_2, R_2 = 4 - F - Ph - CH_3 - PhSO_3 \\ \hline \mathbf{47c}, R_1 = 4 - CH_3 - PhSO_3 \\ \hline \mathbf{47c}, R_2 = 4 - CH_3 - PhSO_3 \\ \hline \mathbf{47c}, R_3 = 4 - CH_3 - PhSO_3 \\ \hline \mathbf{47c}, R_3 = 4 - CH_3 - PhSO_3 \\ \hline \mathbf{47c}, R_3 = 4 - CH_3 - PhSO_3 \\ \hline \mathbf{47c}, R_3 = 4 - CH_3 - PhSO_3 \\ \hline \mathbf{47c}, R_3 = 4 - CH_3 - PhSO_3 \\ \hline \mathbf{47c}, R_3 = 4 - CH_3 - PhSO_3 \\ \hline \mathbf{47c}, R_4 = 4 - CH_3 - PhSO_3 \\ \hline \mathbf{47c}, R_5 = 4 - CH_3$$

Cecchi *et al.*[43] synthesized a library of sulfonamides by using benzolamide as lead compound. The new derivatives were investigated as inhibitors of the cytosolic isozymes human carbonic anhydrase (hCA I and II), as well as the tumor-associated isozyme hCA IX. New compounds exhibited excellent inhibitory activities against all three isozymes ranging from 0.6–62 nM against hCA II, 0.5–1.7 nM against hCA II and 3.2–23 nM against hCA IX, respectively. Among the synthesized compounds, **48** showed maximum activity against the tested isoenzymes. The sulfanilamides acylated at the 4-amino group with short aliphatic/aromatic moieties incorporating 2–6 carbon atoms have shown modest hCA XIV inhibitory activity.

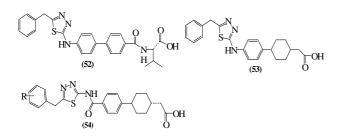
Ozensoy *et al.*[44] reported carbonic anhydrase inhibitory activity of aromatic and heterocyclic sulphonamides. They attached diverse tails on amino group to alter physicochemical properties of the molecule. Compounds **49** and **50** substituted with bromo and nitro group at 4th position of phenyl ring demonstrated 3.15–4.10 folds more activity than the lead compound acetazolamide.

Turkmen *et al.*[45] synthesized a series of sulfanilamide derivatives by incorporating heterocyclic amines like morpholine, piperidines, and piperazines using tail approach. Newly synthesized compounds were evaluated for carbonic anhydrase inhibitory activity. Derivative **51** exhibited much better inhibition of carbonic anhydrase isoenzymes namely hCA I, hCA II and hCA IX than the parent compounds. Among sulfanilamide derivatives, the derivatives containing morpholine ring revealed best inhibitory activity



# Diacylglycerol acyltransferase type 1 (DGAT-1) inhibitory activity

Triacylglycerides (TG) are the principal form of energy storage in eukaryotes. An imbalance in the metabolism of triacylglycerides can participate in the pathogenesis of several metabolic disorders such as obesity, insulin resistance and type 2 diabetes. DGAT-1, diacylglycerol acyltransferase type 1 catalyses the last step of triacylglyceride biosynthesis, transforming diacylglycerol and acyl-CoA into triacylglycerides. Mougenot *et al.* [45] synthesized new DGAT-1 inhibitors by combining ligand-based modeling from known DGAT-1 inhibitors, high throughput parallel synthesis (HTPS) and rescaffolding chemistry to generate leads. Three lead series were found with IC50s below 100 nM in a DGAT-1 enzymatic assay. The most potent inhibitors belonged to a 2-aminothiadiazole series represented by compound **52** which displayed an IC<sub>50</sub> of 0.03  $\mu$ M in the enzymatic assay. To understand loss of activity, compound **52** and **53** was compared by using ligand-based 3D alignment model and was found that the thiadiazole in **53** is geometrically distorted compared to **52**. This observation led to modification of the linker between the thiadiazole and the phenylcyclohexyl group. Amide group was preferred as linker. This choice was supported by the ligand-based alignment for compounds **52** and **54** (with CO inserted) which showed that the amide linker retains a high shape similarity and provides excellent matching of the thiadiazoles. The use of the amide linker restored DGAT-1 inhibition with compound **54** displaying good enzymatic activity (IC50 =  $0.036 \,\mu$ M).



#### **CONFLICT OF INTERESTS**

#### Declared None

#### REFERENCES

- 1. Mathew V, Keshavayya J, Vaidya VP, Giles D. Studies on synthesis and pharmacological activities of 3,6-disubstituted-1,2,4-triazolo[3,4-*b*]-1,3,4-thiadiazoles and their dihydro analogues. Eur J Med Chem 2007;42:823-40.
- Kucukguzel SG, Kucukguzel I, Tatar E, Rollas S, Sahin F, Gulluce M, et al. Synthesis of some novel heterocyclic compounds derived from diflunisal hydrazide as potential anti-infective and antiinflammatory agents. Eur J Med Chem 2007;42:893-901.
- Hilfiker MA, Wang N, Xiaoping H, Zhimin D, Pullen MA, Nord M, et al. Discovery of novel aminothiadiazole amides as selective EP3 receptor antagonists. Bioorg Med Chem Lett 2009;19:4292-5.
- Gadad AK, Palkar MB, Anand K, Noolvi MN, Boreddy TS, Wagwade J. Synthesis and biological evaluation of 2-trifluoromethyl/ sulfonamido-5,6-diaryl substituted imidazo[2,1-b]-1,3,4thiadiazoles: a novel class of cyclooxygenase-2 inhibitors. Bioorg Med Chem 2008;16:276–83.
- Salgin-Goksen U, Gokhan-Kelekci O, Goktas Y, Koysal E, Kilic S, Isik G, et al. 1-Acylthiosemicarbazides, 1,2,4-triazole-5(4H)thiones, 1,3,4-thiadiazoles and hydrazones containing 5methyl-2-benzoxazolinones: Synthesis, analgesic-antiinflammatory and antimicrobial activities. Bioorg Med Chem 2007;15:5738–51.
- Kalgutar A, Marnett A, Crews B, Remmel R, Marnett L. Ester and Amide derivatives of the nonsteroidal antiinflammatory drug, Indomethacin, as Selective Cyclooxygenase-2 Inhibitors. J Med Chem 2000;43:2860-287.
- Duflos M, Nourrison M, Brelet J, Courant J, Le Baut G, Grimaud N, et al. Synthesis of some novel heterocyclic compounds derived from diflunisal hydrazide as potential anti-infective and antiinflammatory agents. Eur J Med Chem 2001;36:545-53.
- Amir M, Kumar H, Javed SA. Condensed bridgehead nitrogen heterocyclic system: synthesis and pharmacological activities of 1,2,4-triazolo-[3,4-b]-1,3,4-thiadiazole derivatives of ibuprofen and biphenyl-4-yloxy acetic acid. Eur J Med Chem 2008;43:2056-66.
- 9. Schenone S, Brullo C, Bruno O, Bondavalli F, Ranise A, Filippelli W, *et al.* New 1,3,4-thiadiazole derivatives endowed with analgesic and anti-inflammatory activities. Bioorg Med Chem 2006;14:1698-705.
- Amir M, Shikha K. Synthesis and anti-inflammatory, analgesic, ulcerogenic and lipid peroxidation activities of some new 2-[(2,6-dichloroanilino) phenyl]acetic acid derivatives. Eur J Med Chem 2004;39:535-45.

- 11. Lamani RS, Shetty NS, Kamble RR, Khazi IAM. Synthesis and antimicrobial studies of novel methylene bridged benzisoxazolyl imidazo[2,1-*b*][1,3,4]thiadiazole derivatives. Eur J Med Chem 2009;44:2828–33.
- 12. Padmavathi V, Sudhakar Reddy G, Padmaja A, Kondaiah P, Ali-Shazia. Synthesis, antimicrobial and cytotoxic activities of 1,3,4-oxadiazoles, 1,3,4-thiadiazoles and 1,2,4-triazoles. Eur J Med Chem 2009;44:2106–12.
- Padmavathi V, Thriveni P, Sudhakar Reddy G, Deepti D. Synthesis and antimicrobial activity of novel sulfone-linked bis heterocycles. Eur J Med Chem 2008;43:917-24.
- Abdel-Wahab BF, Abdel-Aziz HA, Ahmed EM. Synthesis and antimicrobial evaluation of some 1,3-thiazole, 1,3,4-thiadiazole, 1,2,4-triazole, and 1,2,4-triazolo[3,4-b] [1,3,4]-thiadiazine derivatives including a 5-(benzofuran-2-yl)-1-phenylpyrazole moiety. Monatsh Chem 2009;140:601–5
- Kadi AA, Al-Abdullah ES, Shehata IA, Habib EA, Ibrahim TM, El-Emam AA. Synthesis, antimicrobial and anti-inflammatory activities of novel 5-(1-adamantyl)-1,3,4-thiadiazole derivatives. Eur J Med Chem 2010;45:5006–11.
- He Y, Cao L, Zhang J, Wang D, Aisa HA. Synthesis and bioactivity of 5-(1-aryl-1H-tetrazol-5-ylsulfanylmethyl)-N-xylopyranosyl-1,3,4oxa(thia)diazol-2amines. Carbohydrate Res 2011;346:551–9.
- 17. Jazayeri S, Moshafi MH, Firoozpour L, Emami S, Rajabalian S, Haddad M, *et al.* Synthesis and antibacterial activity of nitroaryl thiadiazole–gatifloxacin hybrids. Eur J Med Chem 2008;44:1205–9.
- Talath S, Gadad AK. Synthesis, antibacterial and antitubercular activities of some 7-[4-(5-amino-[1,3,4]thiadiazole-2-sulfonyl)piperazin-1-yl]fluoroquinolonic derivatives. Eur J Med Chem 2006;41:918–24.
- 19. Padmavathi V, Thriveni P, Reddy GS, Deepti D. Synthesis and antimicrobial activity of novel sulfone-linked bis heterocycles. Eur J Med Chem 2008;43:917–24.
- Chen C, Song B, Yang S, Xu G, Bhadury PS, Jin L, *et al.* Synthesis and antifungal activities of 5-(3,4,5-trimethoxyphenyl)-2sulfonyl-1,3,4-thiadiazole and 5-(3,4,5-trimethoxyphenyl)-2sulfonyl-1,3,4-oxadiazole derivatives. Bioorg Med Chem 2007;15:3981–9.
- Demirbas A, Sahin D, Demirbas N, Karaoglu SA. Synthesis of some new 1,3,4-thiadiazol-2-ylmethyl-1,2,4-triazole derivatives and investigation of their antimicrobial activities. Eur J Med Chem 2009;44:2896–903.
- 22. Ansari KF, Lal C. Synthesis and evaluation of some new benzimidazole derivatives as potential antimicrobial agents. Eur J Med Chem 2009;44:2294–9.
- Maresca A, Supuran CT. (R)-/(S)-10-Camphorsulfonylsubstituted aromatic/heterocy-clic sulfonamides selectively inhibit mitochondrial over cytosolic carbonic anhydrases. Bioorg Med Chem Lett 2011;21:1334–7.
- 24. Nishimori I, Minakuchi T, Vullo D, Scozzafava A, Supuran CT. Inhibition studies of the  $\beta$ -carbonic anhydrases from the bacterial pathogen *Salmonella enterica* serovar *Typhimurium* with sulfonamides and sulfamates. Bioorg Med Chem 2011;19:5023–30.
- Karakus S, Rollas S. Synthesis and antituberculosis activity of new N-phenyl-N'-[4-(5-alkyl/arylamino-1,3,4-thiadiazole-2yl)phenyl]thioureas. Farmaco 2002;57:577-81.
- Oruc EE, Rollas S, Kandermirli F, Shvets N, Dimoglo AS. 1,3,4-Thiadiazole derivatives. Synthesis, structure elucidation, and sructure-antituberculosis activity relationship investigation. J Med Chem 2004;47;6760-7.
- Foroumadi A, Kargar Z, Sakhteman A, Sharifzadeh Z, Feyzmohammadi R, Kazemi M, *et al.* Synthesis and antimycobacterial activity of some alkyl [5-(nitroaryl)-1,3,4thiadiazol-2-ylthio]propionates. Bioorg Med Chem Lett 2006;16;1164–7.
- Stilings MR, Welbourn AP, Walter DS. Substituted 1,3,4thiadiazoles with anticonvulsant activity. 2. Aminoalkyl derivatives. J Med Chem 1986;29:2280-4.
- 29. Dogan HN, Duran A, Rollas S, Sener G, Uysal MK, Gulen D. Synthesis of new 2,5-Disubstituted-1,3,4-thiadiazoles and preliminary evaluation of anticonvulsant and antimicrobial activities. Bioorg Med Chem 2002;10:2893-8.

- Revelant G, Gadais C, Mathieu V, Kirsch G, Hesse S. Synthesis and antiproliferative studies of 5-aryl-2-(3-thienylamino)-1,3,4-thiadiazoles. Bioorg Med Chem Lett 2014, doi:http://dx.doi.org/10.1016/j.bmcl.2014.04.043.
- 31. Matysiak J. Evaluation of electronic, lipophilic and membrane affinity effects on antiproliferative activity of 5-substituted-2-(2,4-dihydroxyphenyl)-1,3,4-thiadiazoles against various human cancer cells. Eur J Med Chem 2007;42:940-7.
- 32. Guan P, Sun F, Hou X, Wanga F, Yi F, Xu W, *et al.* Design, synthesis and preliminary bioactivity studies of 1,3,4-thiadiazole hydroxamic acid derivatives as novel histone deacetylase inhibitors. Bioorg Med Chem 2012;20;3865–72.
- Kumar D, Vaddula BR, Chang K, Shah K. One-pot synthesis and anticancer studies of 2-arylamino-5-aryl-1,3,4-Thiadiazoles. Bioorg Med Chem Lett 2011;21:2320–3.
- 34. Luo Z, Chen B, He S, Shi Y, Liu Y, Li C. Synthesis and antitumorevaluation of 1,3,4-thiadiazole-containing benzisoselenazolone derivatives. Bioorg Med Chem Lett 2012;22:3191–3.
- 35. Sun J, Yang Y, Li W, Zhang Y, Wang X, Tang J, *et al.* Synthesis, biological evaluation and molecular docking studies of 1,3,4-thiadiazole derivatives containing 1,4-benzodioxan as potential antitumor agents. Bioorg Med Chem Lett 2011;21:6116–21.
- 36. Yang X, Wen Q, Zhao T, Sun J, Li X, Xing M, *et al*. Synthesis, biological evaluation, and molecular docking studies of cinnamic acyl 1,3,4-thiadiazole amide derivatives as novel antitubulin agents. Bioorg Med Chem 2012;20:1181–7.
- Yusuf M, Khan R, Ahmed B. Syntheses and anti-depressant activity of 5-amino-1, 3, 4-thiadiazole-2-thiol imines and thiobenzyl derivatives. Bioorg Med Chem 2008;16:8029–34.
- Mirzaei J, Siavoshi F, Emami S, Safari F, Khoshayand MR, Shafiee A, et al. Synthesis and in vitro anti-Helicobacter pylori activity of N-[5-(5-nitro-2-heteroaryl)-1,3,4-thiadiazol-2yl]thiomorpholines and related compounds. Eur J Med Chem 2008;43:1575-80.

- Foroumadi A, Rineh A, Emami S, Siavoshi F, Massarrat S, Safari F, *et al.* Syntheses and anti-depressant activity of 5-amino-1, 3,4-thiadiazole-2-thiol imines and thiobenzyl derivatives. Bioorg Med Chem Lett 2008;18:3315-20.
- 40. Mathew B, Chidambramnath N, Anbajghan S. Discovery of some novel imines of 2-amino, 5-thio, 1, 3, 4-thiadiazole as mucomembranous protector. J Saudi Chem Soc 2013.
- Tahghighi A, Razmi S, Mahdavi M, Foroumadi P, Ardestani SK, Emami S, *et al.* Synthesis and anti-leishmanial activity of 5-(5nitrofuran-2-yl)-1,3,4-thiadiazol-2-amines containing N-[(1benzyl-1*H*-1,2,3-triazol-4-yl)methyl] moieties. Eur J Med Chem 2012;50:124-8.
- 42. Xiao Z, Duan R, Cui W, Zhang Y, Zhang S, Chen F, *et al.* Synthesis and evaluation of new carbonic anhydrase inhibitors. Bioorg Med Chem 2011;19:3221–8.
- Cecchi A, Winum J, Innocenti A, Vullo D, Montero J, Scozzafava A, et al. Carbonic anhydrase inhibitors: Synthesis and inhibition of cytosolic/tumor-associated carbonic anhydrase isozymes I, II, and IX with sulfonamides derived from 4isothiocyanato-benzolamide. Bioorg Med Chem Lett 2004;14:5775–80.
- 44. Ozensoy O, Nishimori I, Vullo D, Puccetti L, Scozzafava A, Supuran CT. Carbonic anhydrase inhibitors: inhibition of the human transmembrane isozyme XIV with a library of aromatic/heterocyclic sulfonamides. Bioorg Med Chem 2005;13:6089–93.
- 45. Turkmen H, Durgun M, Yilmaztekin S, Emul M, Innocenti A, Vullo D, *et al.* Carbonic anhydrase inhibitors. Novel sulfanilamide/acetazolamide derivatives obtained by the tail approach and their interaction with the cytosolic isozymes I and II, and the tumor-associated isozyme IX. Bioorg Med Chem Lett 2005;15:367–72.
- 46. Mougenot P, Namane C, Fett E, Camy F, Dadji-Faïhun R, Langot G, *et al.* Thiadiazoles as new inhibitors of diacylglycerol acyltransferase type 1. Bioorg Med Chem Lett 2012;22:2497–502.